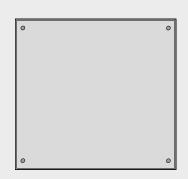
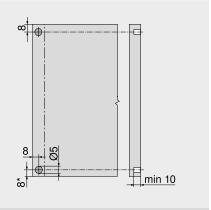
Wooden fronts, wide and narrow alu frames

DQDB2M

Blum distance bumper (SERVO-DRIVE application only)



Insert Blum distance bumper (do not glue)

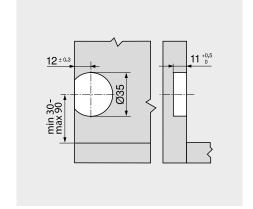


Recommendation for aluminium frames
Take into account drilling for the Blum distance bumper in the cabinet side

A trial application must be carried out when fixing to the front

From cabinet bottom edge for fronts that protrude below

SERVO-DRIVE switch



Reference pages

Overview

Ordering information - wooden fronts, wide and narrow alu frames

E-SERVICES and assembly devices

Machine directive

More technical details

37 Assembly, removal and adjustment

Short URL

701 698 www.blum.com/a130

38



Catalogue 2022/2023 • KA-150 41