





Contents

P

- 04 Pull-out shelf lock applications
- 08 Easy to use
- 10 Easy to install
- 12 Ordering and planning information
- 18 moving ideas





Pull-out shelf lock applications

Be it in kitchens, bathrooms, living or utility rooms, pull-out shelves come in handy throughout the home and stay securely open thanks to the lock-open stop. They create additional space for placing things, provide a sturdy worktop for kitchen gadgets and appliances, and quickly disappear into the cabinet when no longer needed.

Make your life easier with clever applications

Pull-out shelves with a lock-open stop provide extra space in bathrooms. You can quickly load and unload the washing if a laundry basket is placed directly in front of the machine. The open shelf is held securely in place for as long as you need it.

Extra space for documents

Every inch counts in a home office. There's no point in squeezing in an extra desk that you'll never use. This is where a pull-out shelf with a lock-open stop comes in useful. It's ideal for placing any documents you need to reference while working. Unlock the pull-out shelf with one hand and the worktop disappears into the furniture. Just like that.

opening & soft close

Mechanical



Enhanced convenience. Press the front to open. To close, release the lock and close the pull-out shelf with a gentle push. It closes softly and effortlessly thanks to integrated BLUMOTION.

Mechanical opening



by Blum

Press to open. Pull-out shelves can be easily pulled out and engaged in position. Press shut, without soft close.






Easy to use and secure

The lock engages securely on both sides when the pull-out shelf is fully extended and holds firmly in place. It can be easily released with one hand thanks to a synchronisation shaft. To unlock, simply lift the lever.











Locking unit and synchronisation shaft

Attach the locking unit to the synchronisation shaft. It has to be flush with the pull-out shelf.



Fitting and template rolled into one

The locking unit and latching element also serve as a template. Place the screws in the predefined fixing positions. You can use either chipboard or system screws for fixing the latching element.



Ordering and planning information

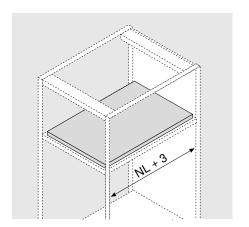
Product



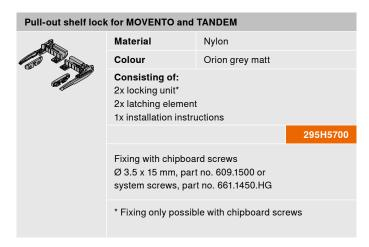
Description

- Can be used with MOVENTO and TANDEM full extensions; cannot be used with TANDEM single extensions
- Can be combined with BLUMOTION,
 TIP-ON BLUMOTION and TIP-ON
- Two-sided locking mechanism
- Can be unlocked with one hand thanks to synchronisation shaft
- Can be used throughout the home
- Secure hold
- Easy to install fittings serve as template
- Runners are attached in standard fixing positions

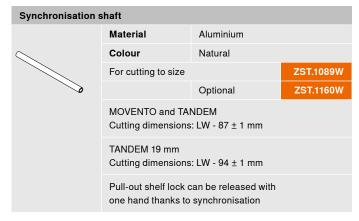
Space requirements



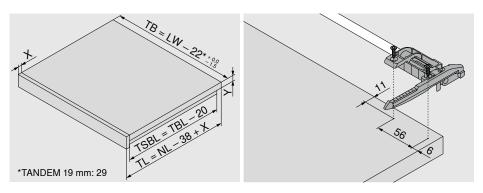
Ordering information

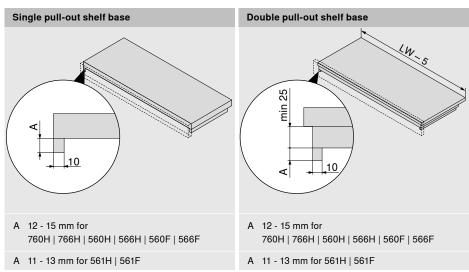




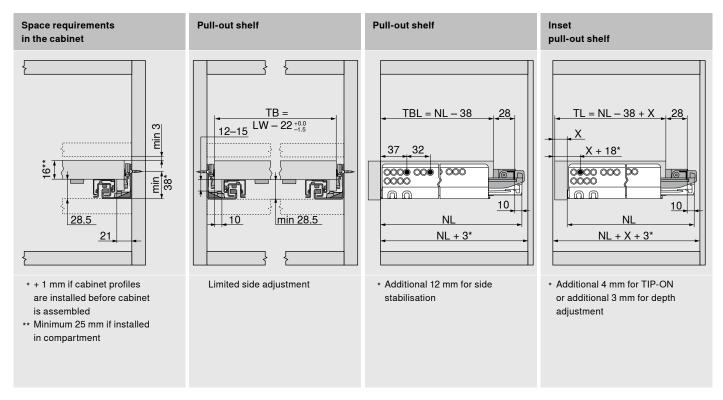


Pull-out shelf assembly





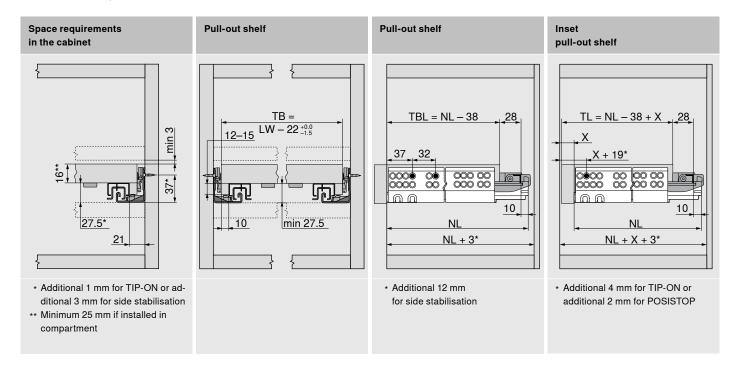
MOVENTO 760H | 766H



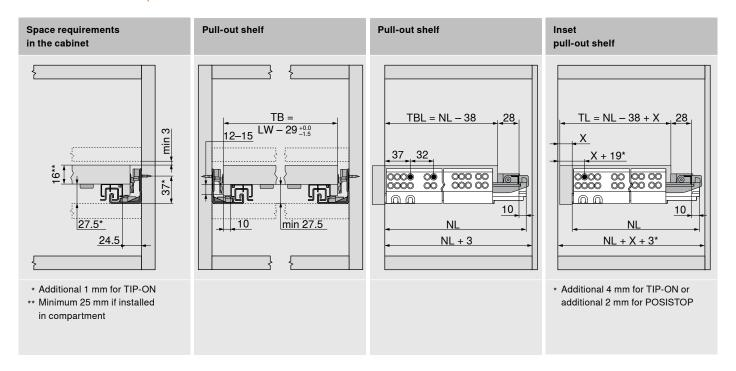
- TB Shelf width
- LW Internal cabinet width
- NL Nominal length
- TL Pull-out shelf length
- X Pull-out shelf front piece
- Y Pull-out shelf base thickness
- TBL Pull-out shelf base length
 TSBL Pull-out shelf side panel length



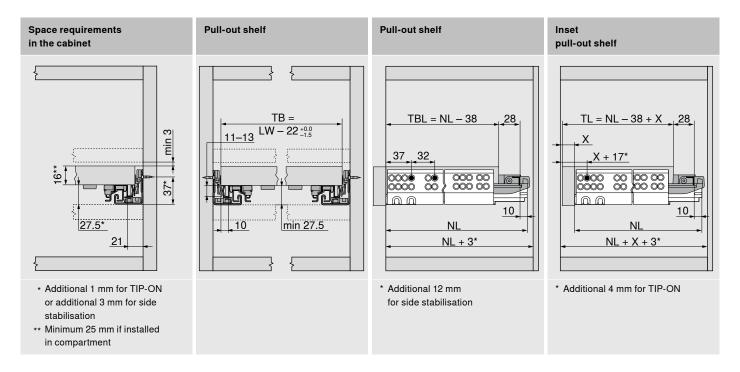
TANDEM 560H | 566H

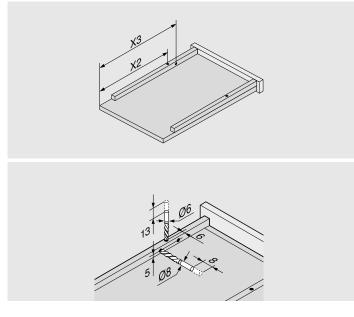


TANDEM 19 mm 560F | 566F



TANDEM 561H

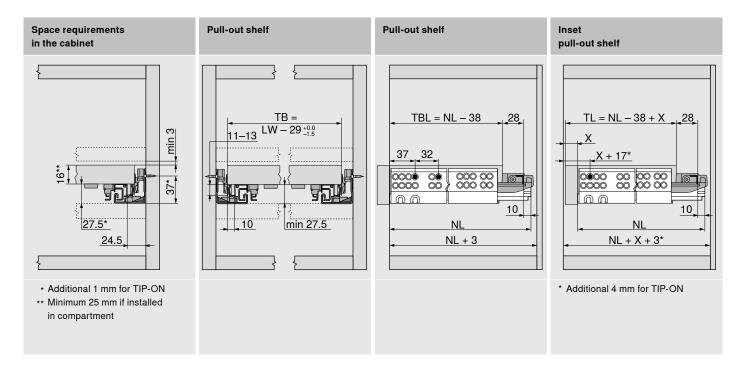


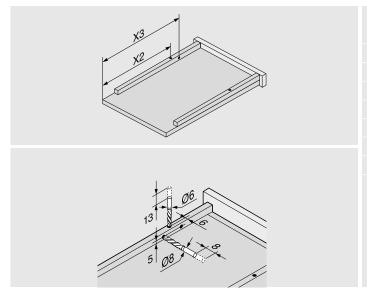


Nominal length NL (mm)	Hook X2 (mm)	Lift-off stop X3 (mm)
260	177	160
285	192	172
310	202	214
335	217	229
360	247	259
385	257	269
410	272	316
435	282	326
460	307	351
485	322	366
510	332	408
535	347	423
560	377	453



TANDEM 561F





Nominal length NL (mm)	Hook X2 (mm)	Lift-off stop X3 (mm)
260	177	157
310	202	214
360	247	259
410	272	316
460	307	351
510	332	408
560	377	453

Notes







Quality of living

We would like you to enjoy greater convenience and functionality when using furniture.



Product range

Everything from a single source: our wide range of products allows you to keep up with today's and tomorrow's trends.



Inspiration

We monitor global trends and strive to create the solutions of tomorrow. We like to share our insights with you.



Innovation

We stay in motion. Curiosity and pioneering spirit drive us to develop new products and services for you.



Services

We support your daily operations with customised services tailored to your processes.



Quality

We continuously strive to improve our products, services and ourselves.



Trust

We take responsibility for partnerships, our employees, society and the environment. Julius Blum started our journey in 1952 with horseshoe studs. Today we supply innovative fittings to customers in over 120 countries.

Julius Blum GmbH Furniture Fittings Mfg. 6973 Höchst, Austria Tel.: +43 5578 705-0 Fax: +43 5578 705-44

E-mail: info@blum.com

www.blum.com

Our sites in Austria, Poland and China are certified to the international standards mentioned below. Our site in the USA is certified to ISO 9001.

Our site in Brazil is certified to ISO 9001 and ISO 14001.







