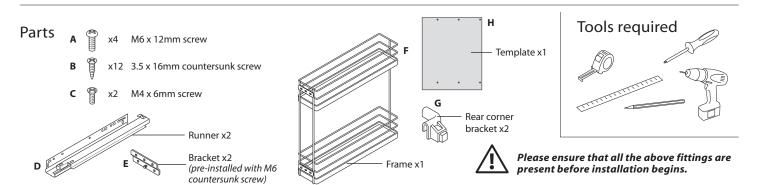
BASE PULL-OUT PLUS - 150mm

Assembly and fitting instructions

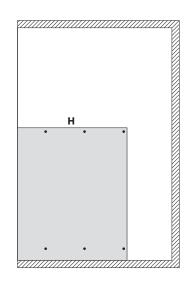




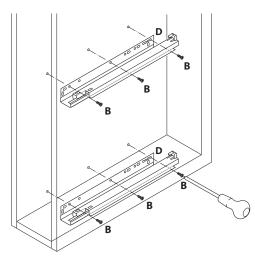
IMPORTANT - The unit has a maximum loading limit of 20kg. All fixings supplied must be used for installation.



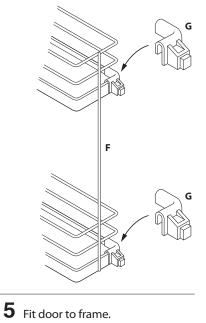
1 Fit runners to left hand side of cabinet.

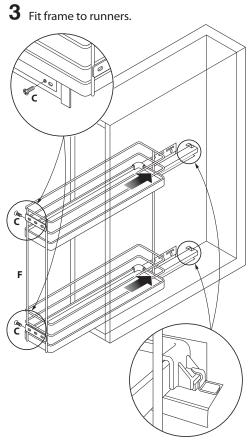


We recommend this operation is carried out before cabinet carcass is assembled.

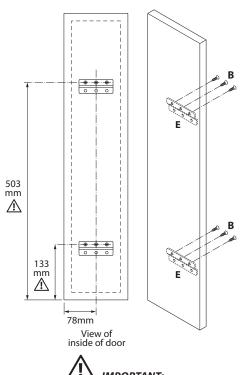


2 Fit rear corner brackets to frame.





4 Secure brackets to inside face of door.



IMPORTANT:

Door dimensions and fitting

heights can vary. Adjust accordingly. IMPORTANT The unit has a
maximum loading
limit of 20kg.

Issue date: 01.01.12