

CLIP top BLUMOTION 110°

Technical data sheet



CLIP top BLUMOTION







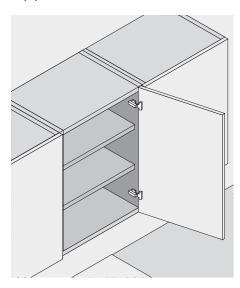
Product



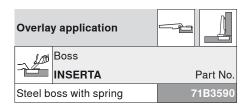
Description


- All metal hinge, nickel plated
- 110° opening angle
- With integrated BLUMOTION
- With BLUMOTION deactivation
- with convenient spiral-tech depth adjustment
- Compatible with existing mounting plates
- With closing mechanism (spring)
- Tool-free door to cabinet assembly and removal
- 3-dimensional adjustment (with relevant mounting plate)
- With INSERTA tool-free boss assembly


Application





Order specification

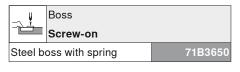












Boss

Knock-in

Steel boss with spring

ر 40 ر

MZM.0040

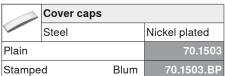
71B3680

Boss	
Screw-on	
Steel boss with spring	71B3750





7	Boss	40	MZM.0040
	Knock-in		
Steel boss with spring			71B3780



1	Cover caps	
	Steel	Nickel plated
Plain		70 1663

EXPANDO	
Steel boss with spring	71B378E

Boss

	Cover caps				Cover caps			
	Steel		Nickel plated			Steel		Nickel plated
Plain			70.1503		Plain			70.1663
Stampe	d	Blum	70.1503.BP		Screen	print	Blum	70.1663.BL

71B358E

-	Cover caps		
	Steel		Nickel plated
Plain		70.1663	
Screen print		Blum	70.1663.BL

Accessories Chipboard screws

Steel boss with spring

Ψ		
3.5 x 15	mm	609.1500
3.5 x 17	mm	609.1700

for hinge boss fixing







CLIP top BLUMOTION



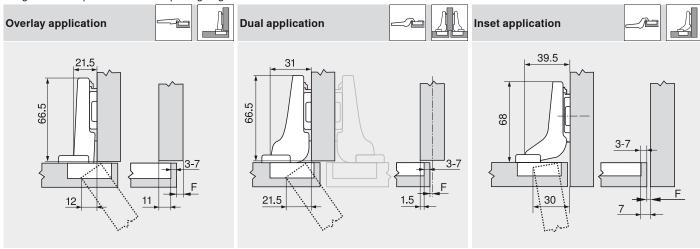




Planning

Hinge dimensions and gap calculation based on factory setting (mounting plate spacing = 0 mm)

Hinge and door protrusion at full opening angle



F Gap

Set mounting plate fixing position back by door thickness + 1.5 mm

